# VC.309



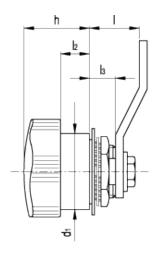
Latch-type knobs with lock

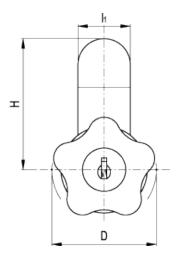




ELESA Original design









# technical informations

#### Knob

High-resilience polypropylene based (PP) technopolymer. Resistant to solvents, oils, greases and other chemical agents.

### Colour

Black, matte finish.

#### Stator and rotor

Zamac.

## Incorporated lock

Stainless steel front plate. Movement of the knob at 90°.

Nut

Brass.

#### Spring washer

Zinc-plated steel.

### Positioning washer

Zinc-plated steel, thickness 1.2 mm to be welded to the sheet of the door in case of thin thickness.

### Closing lever

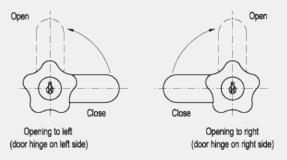
Zinc-plated steel.

### Two keys

Nickel-plated brass, removable in two positions at 180° (locked and unlocked position).

#### Standard executions available

- D: opening to the right side
- S: opening to the left side
- VC.: lock with 400 different combinations. Each lock has a key with different combination.
- VC.U: lock with one combination. All locks have a key with the same combination.
- VC.M: lock with 160 different combinations and master-key. Each lock has a different combination and a key with different combination. Two master-keys, which open all of them, are supplied for every purchase order.
- VC.SS: without lock. The knob can be used for opening to the right or to the left side without distinction.

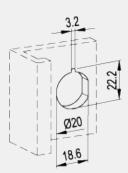


## Special executions on request

Threaded extension to position the closing lever whit I > 18 mm.

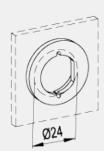


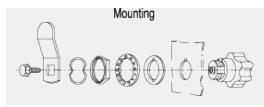
# Drilling template for direct fitting



Positioning washer (standard accessory) to be welded to door (when this is too thin for direct fitting)

Ø 24 mm hole





Standard Elements		Main dimensions								Weight
Code	Description	D	h	d <sub>1</sub>	I <sup>±0.5</sup>	I <sub>1</sub>	12	13	Н	g
68121	VC.309/40-D	40	25	29	18	20	11	10	48	146
68122	VC.309/40-S	40	25	29	18	20	11	10	48	146
68123	VC.309/40-UD	40	25	29	18	20	11	10	48	146
68124	VC.309/40-US	40	25	29	18	20	11	10	48	146
68125	VC.309/40-MD	40	25	29	18	20	11	10	48	146
68126	VC.309/40-MS	40	25	29	18	20	11	10	48	146
68131	VC.309/40-SS	40	25	29	18	20	11	10	48	115



ELESA and GANTER models all rights reserved in accordance with the law. Always mention the source when reproducing our drawings.

STANDARD MACHINE ELEMENTS WORLDWIDE